JEEP_®

WRANGLER



WRANGLER

THE NEXT GENERATION OF FREEDOM.







A desire for freedom is innate in human beings. It emerges as a desire to explore, a passion for the natural world, a search for a defined identity. This has always been the authentic essence of Jeep_{*}, perfectly embodied in Wrangler: an icon that has managed to remain loyal to its roots while adapting to the changing spirit of the times. Today its irrepressible inclination towards adventure leads it to explore new terrains, be it on- or off-road. New destinations, new sensations, new emotions. The journey starts again here.

YOUR SPIRIT REVEALED.

Free spirits recognize each other on sight: it's a natural affinity. From the very beginning, Wrangler has accompanied such pioneers, taking them away from the ordinary, heading towards amazing journeys and exciting adventures. Its nature has not changed at all over the years – quite the contrary. The most recognizable vehicle in the world stays true to the original: it has been further improved to deliver more rugged capability, with increased interior comfort for superior driving experiences.







SAME CHARACTER, NEW LIGHT.

The Wrangler design is the natural evolution of a vehicle that remains loyal to the original. The legendary seven-slot grille with outer slats intersecting with the headlights pays homage to the Jeep, CJ. And the authentic spirit is immediately evident, clearly distinguishing the Wrangler's identity. Its wide stance and bold and rugged shape instantly evoke a sense of strength and sturdiness, a perception reinforced by the lowered beltline.



A BEACON IN THE STORM.

Iconic round headlamps provide the distinctive Wrangler character. The Full LED system and fog lights complete the unique look, offering ultra-bright lighting to significantly increase road visibility. The new Automatic High Beam function illuminates and dims the high-beam headlights when there is approaching traffic coming. LED daytime running lights are located on the trapezoidal wheel flares giving the car an unmistakable look, and LEDs are also deployed in the square-shaped tail lights. To see, be seen and be recognized. Always.



AUTHENTIC OPEN-AIR EXPERIENCE.

The Jeep, Wrangler, the only true open-air 4x4 SUV on the market, has been designed and built for greater freedom.

FOLD DOWN WINDSHIELD* Now it's easier than ever to have more fresh air in the face and a clearer view of the trail ahead.

REMOVABLE DOORS*

Made of lightweight aluminium. Take them off and freedom becomes closer than ever.

FREEDOM[®] TOP 3-PIECE MODULAR HARDTOP

The lightweight design of the hard top makes it even easier to remove. Available in black or in body color depending on trim level. No need to make a final decision.

SKY ONE-TOUCH[™] POWER TOP

The exclusive power soft top on a Wrangler opens up a large panoramic centre section with removable rear-quarter window sections.





THE POWER TO OPEN UP YOUR WORLD.





ADVENTURE GOES URBAN.

A truly adventurous spirit knows no limits. The Jeep, Wrangler comes with superior on-road dynamics, in order to optimize handling and comfort. The five-link suspension system with specific shock tuning provides a pleasurable ride and an optimum balance between on-road steering and its legendary off-road capability. The two-speed transfer case with full-time 4x4 actively contributes to an exceptional control.

Safety is a priority, with over 65 active and passive safety systems such as Blind Spot Monitoring and Rear Cross Path Detection, Parkview Rear Backup Camera with Dynamic Grid Lines, Automatic High Beam, Full Speed Forward Collision Warning Plus, Adaptive Cruise Control, Electronic Stability Control (ESC) with Electronic Roll Mitigation, front and rear parking sensors, and four standard air bags. Because safely is the only way to travel.





PARKVIEW[®] REAR BACK-UP CAMERA When the vehicle is in Reverse, the Uconnect[™] screen displays a wideangle view of what's immediately behind your vehicle. On-screen dynamic grid lines help you see your back-up path. Standard.





A vehicle-wide network of safety sensors helps maintain vehicle control, providing instant aid should it detect you veering off your intended path. ESC coordinates a range of safety systems, sending them into action when needed. Standard.

BLIND SPOT MONITORING AND REAR CROSS-PATH DETECTION

Maintain a safe perimeter with the help of these sensor systems. Chimes and illuminated icons notify you when side or rear blind spots are encroached. Available.

PARKSENSE® FRONT/REAR PARK ASSIST SYSTEM

Works in tandem with ParkView[®] Rear Back-Up Camera and uses front and rear sensors to bring previously hidden objects to your attention with an audible warning so you have time to react. Standard.

ELECTRONIC STABILITY CONTROL (ESC)

AUTOMATIC HIGH BEAM

Headlamp system adjusts to oncoming traffic to deliver maximum lighting. Standard.

NEXT-GENERATION AIR BAGS

When a crash is detected, these air bags deploy, including supplemental front-seat mounted air bags, nearly instantaneously, providing occupant protection that's matched to crash severity. Standard.

FORWARD COLLISION WARNING PLUS MITIGATION

Uses radar and sensors to video-detect when you may be approaching another vehicle too rapidly. An audible and visual alert is given, or the system assists the driver in mitigating a potential collision. Standard.

ENHANCED ACCIDENT RESPONSE SYSTEM (EARS)

This system makes it easier for emergency personnel to see and reach occupants in the event of an accident, turning on interior lighting, flashing hazard lamps and unlocking power doors after air bag deployment. Standard.

ADAPTIVE CRUISE CONTROL WITH FULL-STOP

Adaptive Cruise Control with Full Stop automatically adjusts your driving speed to maintain a pre-selected distance from the vehicle ahead. If necessary, it will bring your vehicle to a complete stop, all without driver input. Standard.









LOSE TRACK OF TIME, NOTHING ELSE.


An authentic style, great versatility, improved comfort and intuitive features. Every detail reveals expert craftsmanship and top-quality materials. Metal-plated elements and fine upholstery now in leather with accent stitching – each and every feature is carefully planned. A push-button starter, featuring a weather-proof surround, is easily located within the driver's reach. And what is more, every Wrangler comes standard with durable and washable interiors, fitted with drain plugs for easy clean-up. The end product is a interior where the concept of time can be easily forgotten.

A Providence of the second sec



BREAK THE SOUND BARRIER.

The Jeep, Wrangler's interior combines rugged details and on-board pleasure to deliver superior driving experience. The perfect environment to fully enjoy the sound quality of the 552-Watt Alpine® All-Weather Premium Audio System with 8 speakers and a rear subwoofer. Nothing less for an unrivalled off-roader.





CUSTOMIZED CONNECTION.

The instrument cluster is equipped with an available 7" thin-film transistor LED display. This allows information to be configured in more than 100 ways, including current media being played, tyre pressure or digital speed readout. The fourth-generation Uconnect[™] 8.4" touchscreen system, located in the mid-centre console, features smartphone connectivity, pinch-to-zoom capability and Drag'n'Drop functionalities, allowing owners to customize the system with their own most commonly-used menu buttons and specific Off-Road Pages providing vehicle status while operating in off-road conditions.





Apple CarPlay[™] enables iPhone users to access Apple Maps, messages, phone and Apple Music through Siri voice control or Uconnect[™] touchscreen.





Android Auto[™] enables easy and safe access to your favorite apps like Google Maps and YouTube Music via Uconnect[™] touchscreen or steering-wheel controls.

To use Android Auto on your car display, you'll need an Android phone running Android 6.0 or higher, an active data plan, and the Android Auto app.

Google, Android, Android Auto, YouTube Music and other related marks are trademarks of Google LLC.

Android Auto is not available in all regions and languages. Please check https://www.android.com/auto/ for country and language availability.



FUEL ADVENTURE.

Advanced and efficient powertrains. The 2.0 turbocharged 272 HP petrol is mated with the state-of-the-art 8-speed automatic transmission, enabling optimal engine output while on the trails or enjoying smooth, efficient power delivery at highway speeds. The full-time transfer case with selectable part-time perfectly distributes power between front and rear wheels for superior handling and an improved driving experience.

Jeep

WRANGLER

LITRE TURBOCHARGED

272 HP - 400 Nm Euro 6D-Final petrol engine

8-SPEED

Automatic Transmission



Transfer case with selectable part-time





ALWAYS IN YOUR ELEMENT.

All destinations are within reach, because all terrains can be travelled. Two 4X4 systems - Selec-Trac[®] on Sahara and Rock-Trac[®] on Rubicon - offer full-time torque management, enabling optimal grip in slippery, low-traction conditions such as driving over rock, sand, gravel, snow or ice. The Trac-Lok[®] limited-slip rear differential is available on Sahara trims, while the Rubicon features the Tru-Lok[®] electric front and rear axle lockers for extra torque and grip to face the toughest conditions. Because adventure is great in any environment. Thanks to legendary 4x4 capabilities, every Wrangler model receives a Trail Rated badge, certifying that the vehicle has passed a series of gruelling tests in five categories: Traction, Water Fording, Manoeuvrability, Articulation and Ground Clearance.



SAHARA

EXTERIOR

- EXTERIOR
 Body-color fender flares
 Body-color 3-piece Hardtop
 18" Aluminum wheel with A/T tires
 Front bumper with Silver appliques
 Side steps
 Automatic Headlamp Leveling System
 LED headlamps and daytime Running Lamps
 LED front Fog Lamps
 LED tail Lamps
 Deep-tint sunscreen windows

INTERIOR

- Premium cloth seats with Sahara logo
 Grillz dash mid-panel
 Additional USBs (second row of seats)

TECHNOLOGY & SAFETY

- Uconnect[™] 8.4" NAV touch-screen Infotainment System with DAB+
- Oconnect¹¹⁰ 8.4 NAV touch-screen infotainment System with L Radio
 Apple CarPlay and Android Auto compatibility
 552W 9-speaker all-weather Alpine Premium Audio System with subwoofer
 7" TFT Configurable Colour Instrument cluster
 Forward Collision Warning Plus Mitigation
 Adaptive Cruise Control with stop
 Auto High Beam

overland

OVERLAND PACK

- Black McKinley Leather Seats with Overland logo
 Monaco-wrapped instrument panel
 Side Exterior Overland Hard Badge
 Body Color Grille with Bright Accent Throats and Headlamp Bezels
 Painted Bright Accent mirrors
 18" tech granite crystal face wheels with unique design (with 2.0 Petrol Engine)
 Hard Spare Tire Cover
 Passive Entry

- Passive Entry
 Premium Hard Top Headliner
- Blind Spot Monitoring with Rear Cross Path Detection





RUBICON

EXTERIOR

- EXTERIOR
 Body coloured grille with dark accent throats
 Black 3 piece Freedom Hard Top
 17" alloy wheels with 32" off-road Mud Terrain tires
 Black fender flares
 Automatic Headlamp Leveling System
 Daytime Running Lamps
 LED headlamps and daytime Running Lamps
 LED front fog lamps
 LED tail Lamps
 Unique Rubicon® hood decal
 Rear tow hook in Red

INTERIOR

- Premium Leather seats with Rubicon Logo
 Additional USBs (second row of seats)

FUNCTIONALITY

• Front and rear parking sensors

CAPABILITY

- Rock-Trac[®] 4,0:1 4x4 system
 Full time transfer case with selectable part time system
 Heavy Duty Dana 44 axles
 Electronic sway bar disconnect system
 Tru-Lok[®] front and rear Locking Differentials
 Performance suspension system
 Premium Rock rails

TECHNOLOGY & SAFETY

- Uconnect™ 8.4" NAV touch-screen Infotainment System with DAB+ Radio
 Apple CarPlay and Android Auto compatibility
 552W 9-speaker all-weather Alpine Premium Audio System with subwoofer
 Off-Road+ mode selector (with 2.0 Petrol Engine)
 7" TFT Configurable Colour Instrument cluster





SOME THINGS JUST



REFLECT YOUR STYLE.





(E)

Jeep

WINNER

17" MACHINE FACED WHEELS WITH BLACK POCKETS Standard on Rubicon

RUBICON

17" MACHINE FACED BLACK WHEELS Available on Rubicon 18" POLISHED WHEELS WITH TECH GRAY SPOKES Standard on Sahara





18" MACHINE FACED TECH GRAY WHEELS Standard on Overland








Black bucket Mckinley leather Black low-back bucket cloth Heritage Tan low-back bucket cloth



RUBICON

~

Black bucket leather Dark Saddle bucket leather



RUNDBERDINI



COLOURS.



Hydro Blue Pearl



Snazzberry Pearl



Granite Crystal Metallic



Billet Silver Metallic






Sarge Green











Firecracker Red



Bright White



Sting-Gray



Black

MAKE YOUR OWN ADVENTURE.



Every great adventure begins when you turn the steering wheel and go off the beaten path, and with the wide range of Jeep, Authentic Accessories you will discover how unlimited your options can really be. Mopar, offers many solutions for your Jeep, Wrangler, from performance to style, down to the smallest details. With Jeep, Performance Parts, make sure your one-of-a-kind Wrangler is ready to face the most challenging roads with its own distinctive look and go everywhere being ready for your outdoor hobbies, using the trailer hitch in combination with the different carrier systems.



Jeep

A U I H E N I I C A C C E S S O R I E S Powered by Mopar





The unpredictable nature of adventure is what makes it unforgettable, and being prepared is what makes it look easy.Turn your next stop into the perfect relaxing sunset break with the tailgate table and personalize the exterior with the mesh bikini and the original Mopar graphics. Remember also to add the molded side steps that offer a functional step into your vehicle.



To fully enjoy every moment of your journey choose the first-class maintenance plan features offered by Mopar, Vehicle Protection. With genuine parts and highly specialized services, your Jeep, Wrangler is always headed in the right direction.

Discover more at http://jeep.mopar.eu/jeep/



ANIGLER

C-STORE Visit the Jeep, on-line store at: https://moparstore.co.uk/



TECHNICAL DATA.

	2 doors	
TRIM	SAHARA/OVERLAND	RUBICON
Chassis	Body on frame	
Transmission type	8-speed ATX 4WD	
Traction system	4x4	
Transfer Case	Selec-Trac® Full Time 2.72:1	Rock-Trac® Full Time 4:1
Lenght (mm)	4334	
Width (mm)	1894	
Height with hard top (mm)	1839	1841
Height with soft top (mm)	1878	1879
Wheelbase (mm)	2459	
Steering Angle: inner/outer wheel	41°/34.4°	
Turning diameter (m)	10,36	
Steering turns (lock to lock)	3,68	
Approach/Departure/Break over angle	36.4/30.8/25.8	37.4/30.5/26.2
Max Ground Clearance (mm)	255	260
Trail Rating	8	9
Water Fording (mm/kmph)	762/8	
Seating capacity	4	
Total cargo volume behind 2 nd row (l)	203	
Total cargo volume behind 1 st row (l)	598	
Fuel tank capacity (l)	70	
Front Brakes	Vented disc 330x28mm	
Rear Brakes	Solid disc 342x14 mm	
Front Axle	Dana M186 LD Axle Open	Dana M210 HD Axle Locking
Rear Axle	Dana M200 HD Axle LS	Dana M220 HD Axle Locking

The values of the CO₂ emissions and fuel consumption are defined on the basis of official tests in compliance with the provisions under the applicable EU Regulation in force at the time of the homologation. In particular, the values indicated are determined on the basis of the WLTP test procedure. The CO₂ and fuel consumption values obtained according to applicable regulation are indicated in order to allow the comparison of vehicle data. The values of CO₂ and fuel consumption may not reflect the actual values of CO₂ and fuel consumption, which depend on many factors related, by way of example but not limitation, to the driving style, the route, the weather and road conditions, as well as the condition, use and equipment of the vehicle. The indicated value of CO₂ and fuel consumption refers to the versions of the vehicle with the highest and the lowest values.

Those values may change with subsequent configuration depending on equipment selected and/or size of tires selected. The indicated values of CO₂ and fuel consumption are not definitive and may evolve as a result of changes in the production cycle. In any case, the official values of CO₂ and fuel consumption of the vehicle purchased by the customer will be provided with the vehicle's accompanying documents. In cases where the values of CO₂ and fuel consumption are relevant for the purposes of calculating taxes and duties related to the vehicle, reference should be made to the applicable laws in each Country.

4 doors			
SAHARA/OVERLAND	RUBICON		
Body on frame			
8-speed ATX 4WD			
4x4			
Selec-Trac® Full Time 2.72:1	Rock-Trac® Full Time 4:1		
4882			
1894			
1838	1848		
1891	1901		
3008			
41°/34.4°			
12,28			
3,24			
35.4/30.7/20.0	36/31.4/20.8		
242	252		
8	9		
762/8			
5			
548			
1059			
81			
Vented disc 330x28mm			
Solid disc 342x14 mm			
Dana M186	Dana M210		
LD Axle Open	HD Axle Locking		
Dana M200 HD Axle LS	Dana M220 HD Axle Locking		





This brochure is a publication of FCA. All product illustrations and specifications are based upon current information at the time of publication approval. FCA reserves the right to make changes from time to time, without notice or obligation, in prices, specifications, colours, materials, and to change or discontinue models, which are considered necessary to the purpose of product improvement or for reasons of design and or marketing.